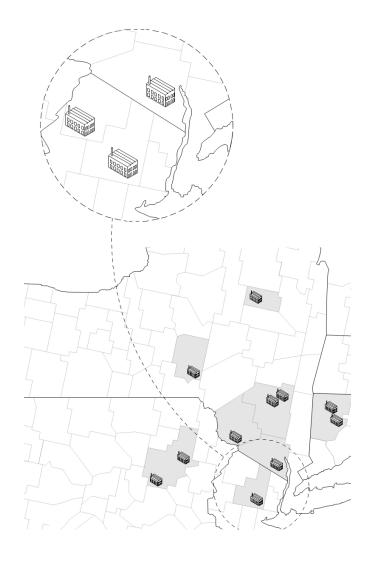
Heart Pine – White Wash

Industry Collection



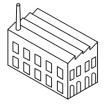






Product Information

Reclaimed Heart Pine comes from trees that grew slowly over centuries, yielding timbers with a density ideal for flooring, and a formal, straight grain. Our White Wash finish softens the amber tones while preserving the high-contrast grain figure.





Reclaimed from 19thcentury heavy timber industrial structures in the Northeast.





Impact

Historic material re-use and local manufacturing support a circular economy and reduces a building project's carbon footprint.

Heart Pine – White Wash

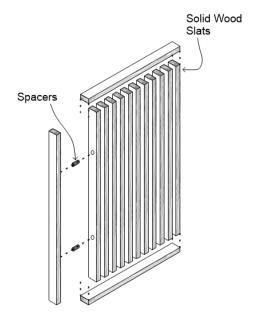
Industry Collection

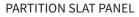
SELECT YOUR SPECS

Format	Slat Profile	Slat Thickness	Slat Width	Slat Spacing	Panel Size
Partition Panel	Square Edge	3/4"	1"	3/4"	2' x 4'
Hanging Panel	Bullnose	1"	2"	1"	2' x 6'
	Double Bevel	1-1/4"	3"	1-1/4"	4' x 4'
		1-1/2"	4"	1-1/2"	4' x 8'
				2"	2' x 10'

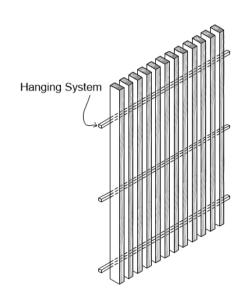
Common Spec*

Hanging Panel | Square Edge | 3/4" Slat Thickness | 2" Slat Width | 1" Slat Spacing | 2' x 6' Panel Size





Shop-fabricated panel assemblies of linear solid wood slats for versatile partition applications.



HANGING SLAT PANEL

Shop-fabricated panel assemblies of linear solid wood slats for hung wall and ceiling applications.



FINISH

We apply green finishes by hand to bring out the natural beauty of wood with added durability and easy maintenance.



SHOP DRAWING

We provide detailed shop drawings and installation guides customized to each project.



LAYOUT

Our linear wood systems are customized for dimension, spacing, and profile to fit the unique conditions of each project.



SUPPORT

We are part of your project team, working collaboratively before and after the order arrives on site to ensure smooth project delivery.