
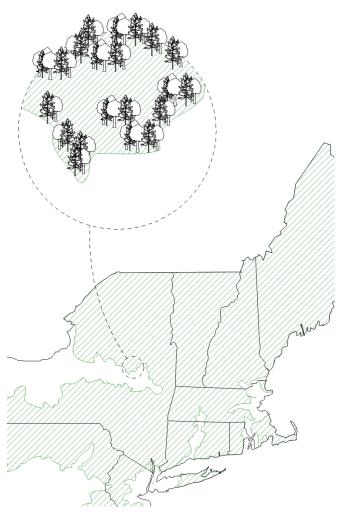
# White Oak — Natural

Countryside Collection





## **Product Information**

With its exceptional durability and pronounced grain, White Oak has long been a traditional choice for beautiful, hardwearing floors. Our Natural finish evokes the warm, golden, and straw notes of hand-oiled Oak.



228 India Street Brooklyn, NY 11222 347.987.4553





# Source

Harvested from Northeast forests in coordination with sustainable management plans that support long-term forest health & biodiversity.

## Impact

Timber from regenerative forestry practices in local working forests support conservation, resilience, and green jobs.



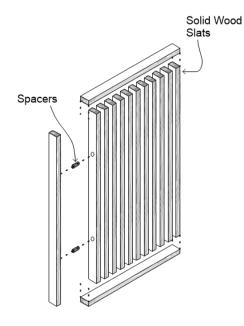
# White Oak — Natural Countryside Collection

### SELECT YOUR SPECS

| Format          | Slat Profile | Slat Thickness | Slat Width | Slat Spacing | Panel Size |
|-----------------|--------------|----------------|------------|--------------|------------|
| Partition Panel | Square Edge  | 3/4"           | 1"         | 3/4"         | 2' x 4'    |
| Hanging Panel   | Bullnose     | 1"             | 2"         | 1"           | 2' x 6'    |
|                 | Double Bevel | 1-1/4"         | 3"         | 1-1/4"       | 4' x 4'    |
|                 |              | 1-1/2"         | 4"         | 1-1/2"       | 4' x 8'    |
|                 |              |                |            | 2"           | 2' x 10'   |
|                 |              |                |            |              |            |

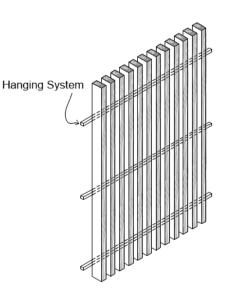
#### Common Spec\*

Hanging Panel | Square Edge Profile | 3/4" Slat Thickness | 2" Slat Width | 1" Slat Spacing | 2' x 6' Panel Size



PARTITION SLAT PANEL

Shop-fabricated panel assemblies of linear solid wood slats for versatile partition applications.



#### HANGING SLAT PANEL

Shop-fabricated panel assemblies of linear solid wood slats for hung wall and ceiling applications.



#### FINISH

We apply green finishes by hand to bring out the natural beauty of wood with added durability and easy maintenance.



### LAYOUT

Our linear wood systems are customized for dimension, spacing, and profile to fit the unique conditions of each project.



#### SHOP DRAWING We provide detailed shop drawings and installation guides customized to each project.



### SUPPORT

We are part of your project team, working collaboratively before and after the order arrives on site to ensure smooth project delivery.

228 India Street Brooklyn, NY 11222 347.987.4553